

Feidhmeannacht na Seirbhíse Sláinte Health Service Executive

ABF Monthly Reporting

Cliona O'Donovan, Healthcare Pricing Office 25th May 2016



Data Sources

Baseline setting process

Demonstration of monthly reporting tool

Access to reporting tool

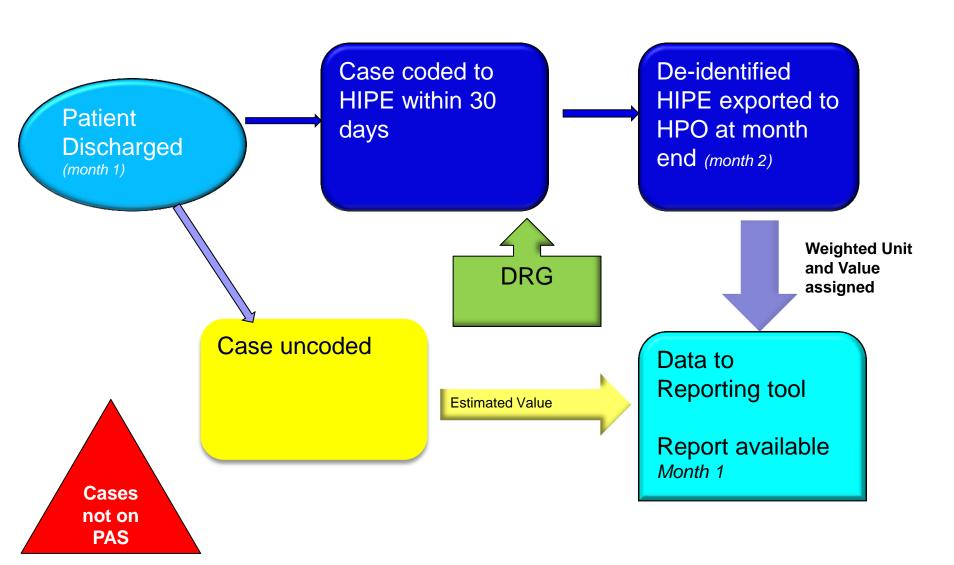


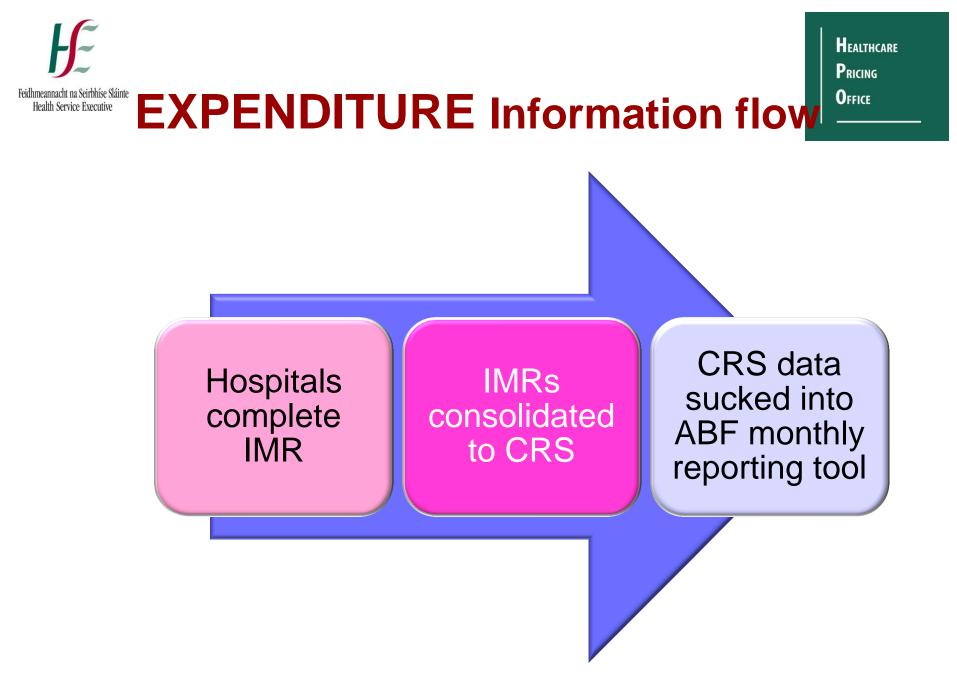


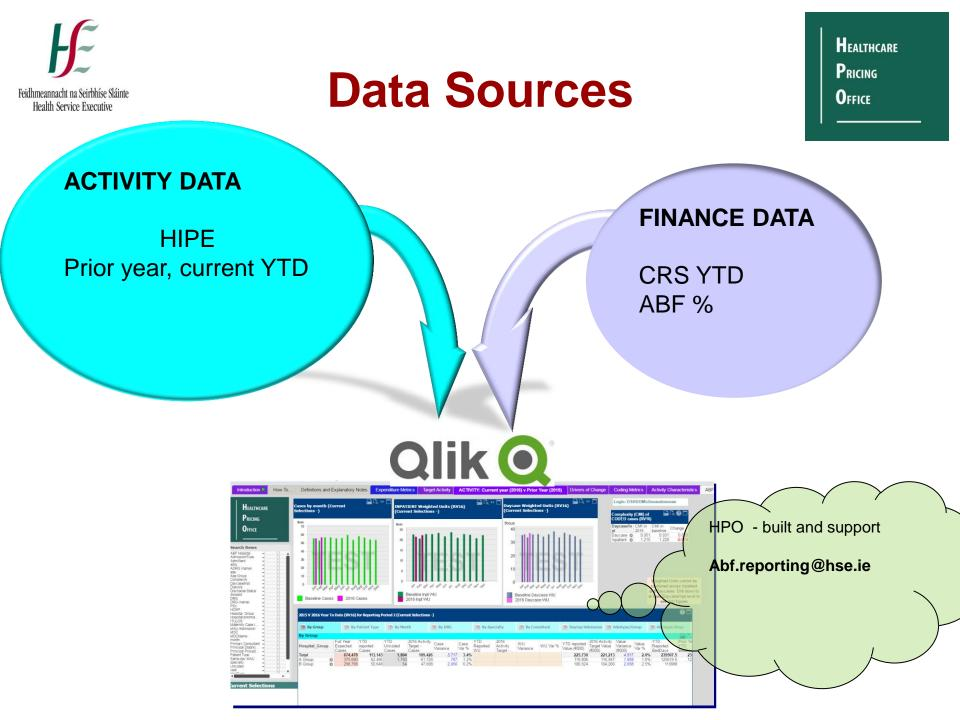


Data Sources for ABF

Feidhmeannacht na Seirbhíse Sláinte Health Service Executive ACTIVITY Information flow



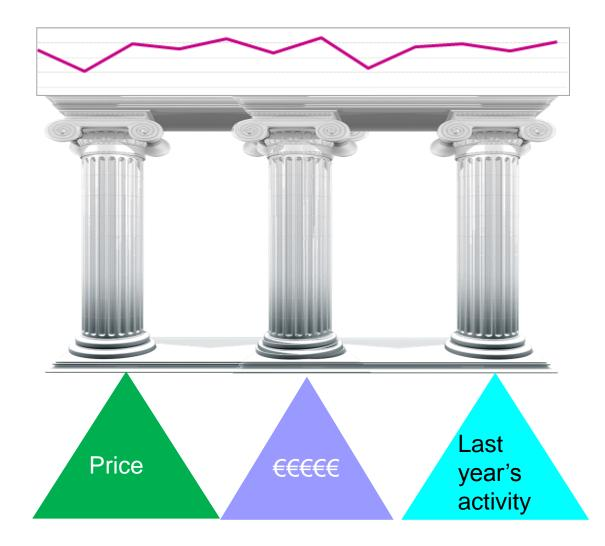






Baseline setting process







Monthly Reporting



- Compares value of reported Activity to Expenditure incurred
- Compares activity *this year* to activity *last year*



- Gross Expenditure YTD
- ABF portion identified ABF% split

ABF Expenditure V Value of Activity plus ABF Co-payments



Feidhmeannacht na Seirbhúse Sláinte Health Service Executive Activity this year V last year

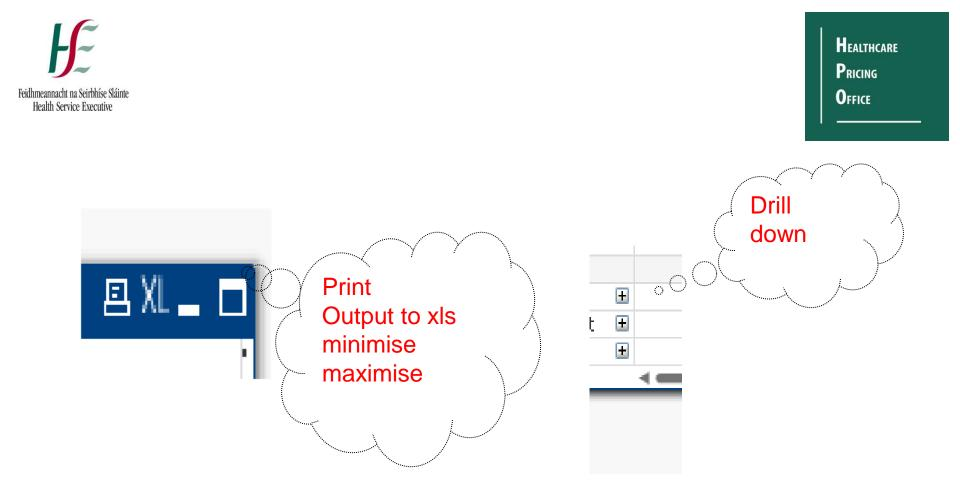
- Cases, WU, Value
- Drill down capability
 - By Hospital, month, day case, in-patient, same day
 - MDC, DRG and encrypted consultant
- Top drivers of change
- Coding metrics
- Activity characteristics any changes

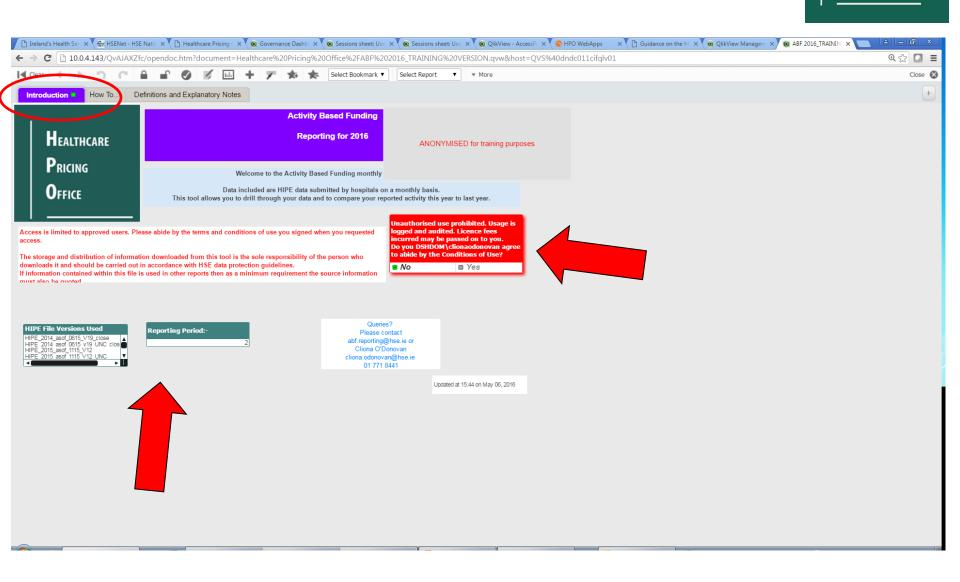


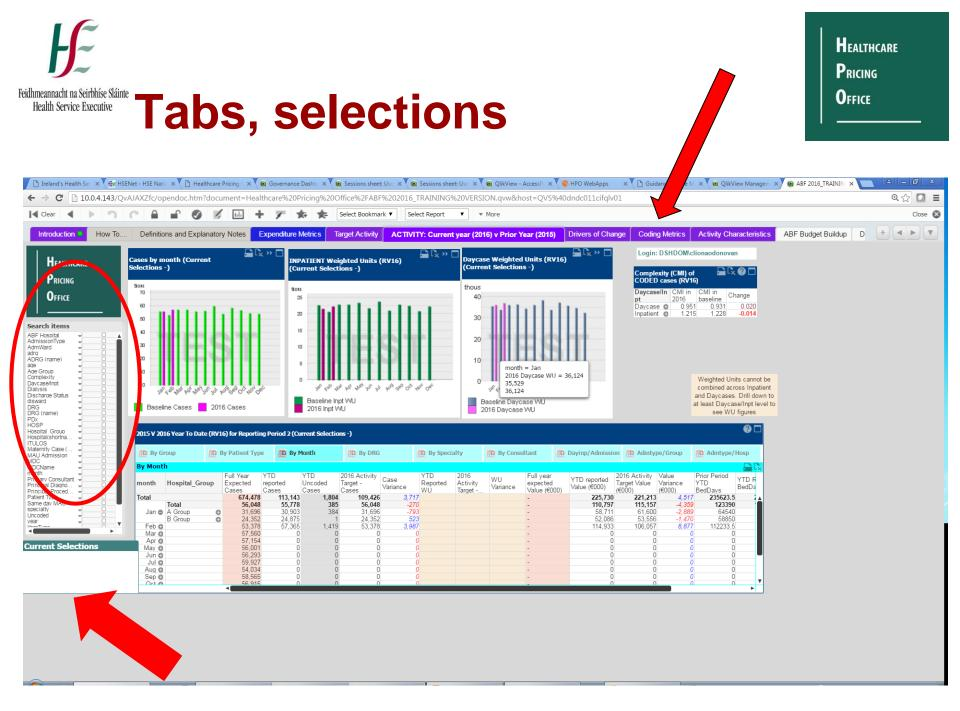
Demonstration of ABF Qlikview tool



C QlikView - AccessPoint - windows Internet Explorer			- 7 🛛
C C nttp://10.0.4.143/qlikview/index.htm		<u>ا (ج) ا ا ا ا ا ا ا ا ا ا ا ا ا ا ا ا ا ا ا</u>	
<u>Eile E</u> dit Vew F <u>a</u> vorites <u>T</u> ools <u>H</u> elp		P 9	Find
Favorites 💿 QlikView - AccessPoint			
		Welcome DSHDOM\clionaodonovan Favorites & Profile	<u>^</u>
QlikView		Last updated 01 Apple 014 12:56:35	
AccessPoint		Showing 1-10 of 10 1 12 items per page	
Category:	Attribute: No Attributes Available	View as:	
	MFTP Monthly reporting DEMO		
	01APR14.qvw Last Update: 2014/05/51 23:48		
	view details		
			×









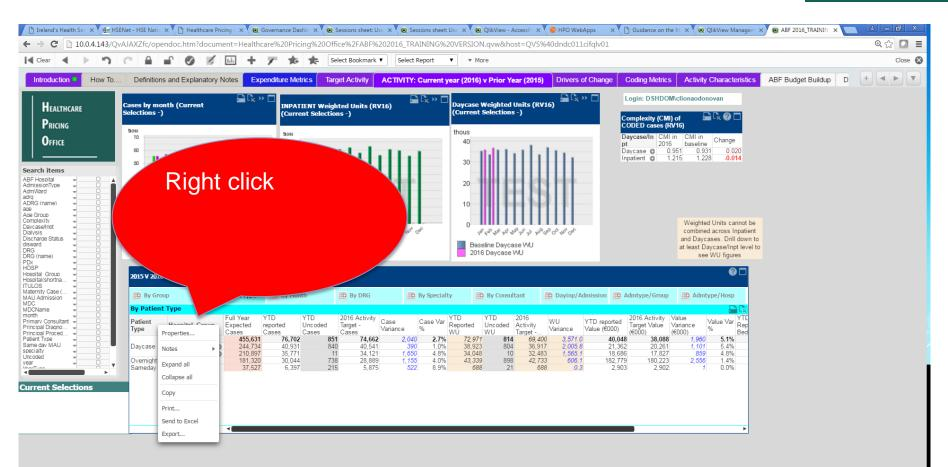
Drill down capability

-			reporting DEMO.qvw*]											_
			kmarks Reports Tools Object Window Hel;)										
RODUCTIO	N MFTP Baselin	e for 2014 🛛 🔍	MFTP Baseline V Reported (for hospitals)	Uncoded D	iata 💿 📄 Drivei	rs of Differ	ence betw	een reported	and target 🛛 🧕					
Target V	Reported - Hospit	tal Summary												E
	Month	ptype	mdcname	Target Cases		nCases Varience	Baseline CMU	Reported CMU	CMU Varience	Baseline Value	Reported Value	Value Variance	35% Varience	% V Varie
				25,45	6		NA			55,142,687	•		-	
	🗆 Total			25,45	6		NA			55,142,687	•		-	
_ /	Remainder of.	Remainder of 🗄			92		NA			50,555,088	3		-	
		🖃 Total		2,26	4 1,601	-663	NA	NA	-	4,587,599	3,618,577	-969,022	2 -339,151	76
		Daycase		1,3	27 757	-570	2,107	1,066	-1,040	1,243,341	629,259	9 -614,082	2 -214,92	?5
			🖃 Total	76	2 683	-79	777	697	-80	3,287,273	2,947,861	-339,41	3 -118,79-	14
					0		0			0			-	
					0 617	617			603	7 C	2,550,453	1 2, 550, 45.	1 <i>892,65</i> 1	Б-
					76 0	-76				403,486				
			Diseases & Disorders of the Eye		98 0					459,195	i C) - <i>459,19</i>		
	January		Diseases & Disorders of the Ear, Nose, Mouth &	± 7	78 0	-78			-70	296,394) () <i>-296, 39</i> -		
					26 0					,		0		
					27 0					,		-362,62		
					39 0					,		-331,540		
			Diseases & Disorders of the Hepatobiliary Syst		21 0							0 -61,540		
			Diseases & Disorders of the Musculoskeletal Sy		.3 0	-13) <i>-64,40</i> 0		
			Diseases & Disorders of the Skin, Subcutaneous		.8 0) - <i>79,96</i> 5		
			Endocrino, Noric	_	0 17									
97			Endocrine, Nutritional & Metabolic Diseases & D		.7 0									
			Diseases & Disorders of the Kidney & Urinary T		28 0	-28								
	54.144.7	Overnight	Diseases & Disorders of the Male Reproductive		2 0			0	-					
			Diseases & Disorders of the Female Reproducti		6 0		-	-	_	-,		0 - <i>6,79</i> 0		
			Diseases & Disorders of Blood, Blood Forming		8 0			0		00,10.		-30,18		
					0 5			10						
				•	1 0	-1	_	-		-,) - <i>8,12</i> (
				-	0 7		-		,	v				
				-	1 0			-	-	02,000				
								0	-					
					5 0 0 2		-		-3					
			incented by and	_		2		-	1	0				
					3 0				-					
			anjanes) reiseni	_	0 16						,			
			Factors Influencing Health Status & Other Cont		21 0 0 17									
			1 decorb 11 hadrid	-										
					2 2					,				
		Sameday	Unrelated OR DRGs	17	2 0 75 161			-		10,200				

0



Expand/Collapse all





Access control



- Detailed data available
- Easily exported
- Access Control necessary
 - Access limited to own hospital/group data
 - Agree to terms and conditions of use
 - Do not share passwords (uses your domain and username)
 - If someone uses your account inappropriately you are responsible

Data protection

Download data – your responsibility to handle appropriately



- Must be on National Hospital Network Talk to HSE ICT and Hospital ICT
- Request access : <u>ABF.reporting@hse.ie</u>
- Submit request (with hospital/group approval)
- HPO will coordinate:
 - HSE ICT grant access to server
 - HPO grant access to Qlikview document
 - Advise user how to connect



Data Sources

Baseline setting process

Demonstration of monthly reporting tool

Access to reporting tool



Abf.reporting@hse.ie or cliona.odonovan@hse.ie